FABRIC REPLACEMENT

TITLE	Page
COLOR CODE CHART - STANDARD COLORS	2
FABRIC REPLACEMENT PROCEDURES	3
FABRIC WRAP	
ALUMAGUARD METAL WRAP COVER	
SERIAL NUMBER/PART NUMBER LOCATIONS	5
MIRAGE CUSTOM CANOPY ORDER FORM	7
APEX CUSTOM CANOPY ORDER FORM	8
LED PATIO AWNING CUSTOM CANOPY ORDER FORM	9
STANDARD PATIO AWNING CUSTOM CANOPY ORDER FORM	10
FREEDOM TW & AV SERIES CUSTOM CANOPY ORDER FORM	11
FREEDOM SERIES SMALL AWNING CUSTOM CANOPY ORDER FORM	12
METRIC FREEDOM CUSTOM CANOPY ORDER FORM	13
CAMPOUT & SIDEWINDER II CUSTOM CANOPY ORDER FORM	14
SUPER SPORT CUSTOM CANOPY ORDER FORM	15
TRUCKIN' AWN CUSTOM CANOPY ORDER FORM	16
STANDARD & SL WINDOW CUSTOM CANOPY ORDER FORM	17
MARQUEE SERIES CUSTOM CANOPY ORDER FORM	18
OTD MANUAL CUSTOM CANOPY ORDER FORM	19
SLIDEOUT CUSTOM CANOPY ORDER FORM	20
ASCENT CUSTOM CANOPY ORDER FORM	21
OMEGA & OMEGA II CUSTOM CANOPY ORDER FORM	22
GUARDI-AWN CUSTOM CANORY ORDER FORM	23

COLOR CODE CHART - STANDARD COLORS

VINYL OPTIONS	Color Key 1

VINYL OPTI	ONS				Color Key 1
DENIM STRIPE		_			
Ратіо →	52 Sierra Brown	55 Bordeaux	57 Teal	58 Black/Gray	79 Ocean Blue
Weatherguard	00 White / 52 Brown	00 White / 55 Bordeaux	00 White / 57 Teal	00 White / 58 Black	00 White / 79 Blue
COMPANION →	9D Sierra Brown	9E Bordeaux	9F Teal	9G Black	9C Ocean Blue
Weatherguard	00 White / 9D Brown	00 White / 9E Bordeaux	00 White / 9F Teal	00 White / 9G Black	00 White / 9C Blue
DUNE STRIPE		1	l	1	
Ратіо →	8A Sierra Brown	8B Bordeaux	8C Teal	8D Black/Gray	8E Ocean Blue
Weatherguard	00 White / 8A Brown	00 White / 8B Bordeaux	00 White / 8C Teal	00 White / 8D Black	00 White / 8E Blue
COMPANION →	8A Sierra Brown	8B Bordeaux	8C Teal	8D Black/Gray	8E Ocean Blue
Weatherguard	00 White / 8A Brown	00 White / 8B Bordeaux	00 White / 8C Teal	00 White / 8D Black	00 White / 8E Blue
FADES		1	1		
Ратіо 👈	LF Burgundy	LH Camel	LJ Blue Slate	LK Silver	LM Black
Weatherguard	00 White	00 White	00 White	00 White	00 White
SHALE FADES		1		1	
Ратіо →	6A Burgundy	6B Camel	6C Blue	6D Silver	6E Black
Weatherguard	00 White	00 White	00 White	00 White	00 White
COMPANION →	6A Burgundy	6B Camel	6C Blue	6D Silver	6E Black
Weatherguard	00 White	00 White	00 White	00 White	00 White
PREMIUM RT		1			
PATIO →	7A Charcoal	7B Chocolate	7C Indigo		
Weatherguard	00 White / 7A Charcoal	00 White / 7B Chocolate	00 White / 7C Indigo		
COMPANION →	7A Charcoal	7B Chocolate	7C Indigo		
Weatherguard	00 White / 7A Charcoal	00 White / 7B Chocolate	00 White / 7C Indigo		
	CHECKERED	SOLID PRINT VINYL			
Ратіо →	9A Checkered	00 Solid White	9G Solid Black		
Weatherguard	00 White	00 White	00 White / 9G Black		
COMPANION →	9A Checkered	00 Solid White	03 Solid Gray	62 Solid Black	
Weatherguard	00 White				
SOLID ACRY	LIC FABRICS				COLOR KEY 2
10 Cadet G	ray 38 Ca	ptain Navy EA	Linen Tweed	TU Beige	UY Green
		www.carefreeofcolora ors are offered in solid			•
FULLVIEW F	ABRICS				Color Key 3
04 Black	82 Sie	erra Brown 85	Bordeaux	87 Ocean Blue	
POLYWFAVE	FABRICS	<u> </u>			COLOR KEY 4

	102211211111111111111111111111111111111							
04	Black	82	Sierra Brown	85	Bordeaux	87	Ocean Blue	
POLYWEAVE FABRICS COLOR KEY							Color Key 4	
RA	Charcoal	RF	Taupe	RG	Black			
Polyweave available for select OEM installations and replacement canopies only. Limited colors available while supplies last. Polyweave canopies are made with matching Polyweave Weatherguard.								
ALU	ALUMAGUARD/UNIGUARD COLORS COLOR KEY 5							

	25	Polar White	JV	Black	23	Satin			
SUNBLOCKER/SIDEBLOCKER							COLOR KEY 6		
	82	Sierra Brown	84	Navy	85	Bordeaux	88	Black	

6 - 2 070000-006r2

FABRIC REPLACEMENT PROCEDURES

REPLACEMENT FABRICS FOR PATIO AWNINGS ARE AVAILABLE TWO WAYS:

- Custom made to your specification: Simply fill out the Patio Awning custom order form and we will make an exact replacement fabric, then ship it to you directly from the factory when authorized by your distributor. All orders are custom and Non-Returnable.
- **Distributor stocking fabric:** All Carefree distributors stock replacement Patio Awning fabrics in the most common sizes and colors. These fabrics will ship directly from the distributor to you unfolded in a tube. Stocking fabrics will be 2 pieces (canopy & valance), and include 3/16" & 1/4" polycord to accommodate the majority of applications, allowing the fabric to be used on a wide array of awnings. If 5/32" polycord is needed, the polycord must be ordered separately.

MEASURING

Refer to the product custom canopy order forms for specific requirements when ordering.

FABRICS

- **Polyweave fabric:** As with all woven fabrics, light may show through the Polyweave vinyl. This is a fabric characteristic and is not covered under warranty.
- **Vinyl fabric:** Pinholes or tears must be reported at time of delivery to obtain a complete replacement fabric under warranty.
- Fabric Tolerances: Carefree allows the following tolerances on all fabrics:
 - ± 1" on hem on Patio Awnings
 - ± 1/2" on all other companion awnings
- Flared Canopy: Starting in November 2012, Carefree canopies for vertical arm patio awnings are flared. The flared canopy provides better appearance, reduced wrinkling and improved fabric tension. The flared canopy will measure approximately 5" narrower at the roller tube than at the awning rail.

Notes:

- 1. Replacement fabrics for **Zip Dee** awnings are not available.
- 2. Hi-lo Replacement fabrics have a 6' 6" extension.
- 3. Replacement fabrics for **Carter** awnings require you to provide an extension measurement and poly cord size.
- 4. Replacement canopies used for LED Lighting installations are custom orders. Canopy includes the LED harness.
- 5. Replacement fabrics do not include a new pullstrap.
- 6. On vinyl canopies, side hems and poly cords are stitched in with a sewing machine. On occasion, this stitching may allow water to seep or leak through the stitches. This is normal and not a defect covered by warranty. Treat the seams with a seam sealer.
- 7. Carefree cannot accept verbal orders for any replacement fabric.
- 8. All orders are custom and Non-Returnable.

070000-006r2 6 - 3

FABRIC WRAP

When the awning is rolled up for travel or storage, it is important that the canopy fabric is protected from the harsh effects of the sun and exposure to the elements. Carefree offers some of the best fabric wraps on the market.

ALUMAGUARD METAL WRAP COVER

Carefree's Alumaguard cover is an aluminum shield constructed with hinged slats that wraps around the fabric when the awning is closed. Carefree Alumaguard features include:

- ☑ Virtually leak proof
- Rubber seal in the tip of the Alumaguard lead slat (at the ALUMAGUARD awning rail connection point). The seal is actually compressed against the inside of the rail while the awning is extended
- ☑ Exclusive drain away design that works as a gutter to catch and channel water to either end of the canopy. It enables water to immediately flow away from the awning rail connection.



Hinged w/

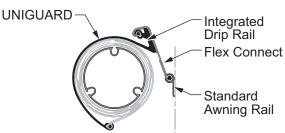
Rubber Seal

- Every metal slat hinge is protected by Carefree's rubber seal that is pinched together by the joined slats when the awning is extended.
- ☑ Used with Acrylic and Vinyl.
- ☑ Available on many models of patio and window awnings.*
- ☑ All orders are custom and Non-Returnable.

UNIGUARD

Carefree's Uniguard metal wrap is designed to streamline the look of Carefree awnings and provide a sleek integrated appearance for the coach.

- ✓ Single one-piece aluminum construction.
- ☑ Has an integrated drip rail.
- ☑ No special tools required for installation.
- ☑ Used with Acrylic and Vinyl.
- Available for 12V patio awnings, Pioneer and Pioneer Lite patio awnings and SL window awnings only.
- All orders are custom and Non-Returnable.



* **Note**: Some fabric wrap options may not be available for all model applications. Consult the model order form for availability.

6 - 4 070000-006r2

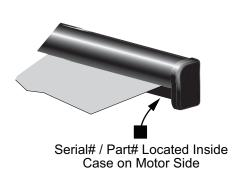
SERIAL NUMBER/PART NUMBER LOCATIONS

Box Awnings

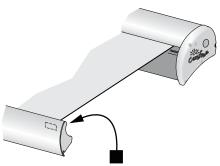
Apex / Paramount

Serial# / Part# Located on the Rear Outside Case on Motor Side

Mirage

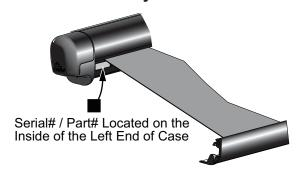


Freedom Roof Mount



Serial# / Part# Located on the Inside of the Lead Rail

Freedom Wall Mount & Freestyle

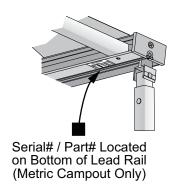


Marquee



Serial# / Part# Located on the Inside of the Lead Rail

Campout

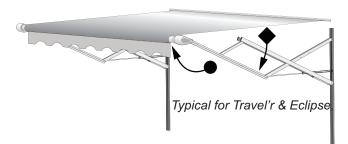


PC031-01

070000-006r2 6 - 5

Vertical Arm Awnings

Patio Awnings



- Arm part and serial numbers are located on the inside of the lower arm channel.
- Roll bar part and serial numbers are located on the roller tube.

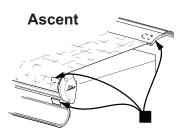


Window Awning

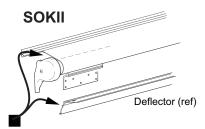


Serial# / Part# Located on the Roll Bar. Also on the Uniguard if installed.

SlideOut Covers

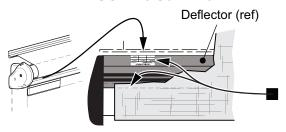


Part Number/Serial Number is located on the roll bar, inside of front cover and the underside of the slat.



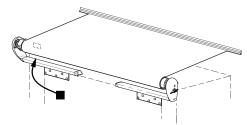
Part Number/Serial Number is located on the back of the deflector and under the fabric on the roller tube.

SOKIII / Summit



Part Number/Serial Number is located on the deflector and under the fabric on the roller tube.

SlideOut Cover



Part Number/Serial Number is located under the fabric on the roller tube.

PC5031-02

6 - 6 070000-006r2

MIRAGE CUSTOM CANOPY ORDER FORM

NOTE: ALL ORDERS ARE CUSTOM MANUFACTURED AND CANNOT BE RETURNED.

STEP 1:	AWNING IDENTIFICAT	ION				~
AWNING PART N	lumber					
AWNING SERIAL	Number					
STEP 2:	SELECT SIZE					
□ 14' □ 15'	□ 16' □ 17' □ 1	8' 🗖 19'	2 0'	1 21'	2 2'	Serial# / Part# Located Inside Case on Motor Side _{Mirage048}
STEP 3:	SELECT CANOPY CO	LOR				
☐ ACRYLIC (C	OLOR KEY 2)					
☐ CUSTOM AC	CRYLIC	Color Code		Name	<u>9</u>	
RE	FER TO THE COLOR CHAI					ACRYLIC COLORS, GO TO
	PLEASE N	OTE: AVAILA	BLE IN SO	LID ACRY	LIC COLOR	RS ONLY.
STEP 4:	DEALERSHIP INFORM	ATION				MANDATORY!!
DISTRIBUTOR T	O BE BILLED THROUGH:					Order Cannot Be Processed Without Distributor Name
	BRANCH:					Distributor Name
CAREFREE PRE	SIDENTS CLUB#:			P	O#:	
DEALER NAME:	-					
Address:	-					
CITY:				_ STATE:		ZIP CODE:
PHONE:				_ FAX:		
CONTACT NAME	: (IMPORTANT!)			EMAIL:		
STEP 5:	SHIPPING INFORMATI	ON				
STANDARD SI	☐ STANDARD SHIPPING ☐ NEXT DAY ☐ SECOND DAY (SOME LOCATION RESTRICTIONS MAY APPLY) (ALL NEXT DAY AND SECOND DAY AIR FEES ARE PAID BY DEALER)					



IS THE ORDER INFORMATION ACCURATE AND COMPLETE?

- → Incomplete orders may delay processing & delivery!
 → All orders are custom manufactured and cannot be returned!

Orders can be placed via

Your Carefree Distributor or FAX: 1-303-460-8329 or on-line at www.e-carefree.com

APEX CUSTOM CANOPY ORDER FORM

NOTE: ALL ORDERS ARE CUSTOM MANUFACTURED AND CANNOT BE RETURNED.

STEP 1:	AWNING IDENTIFICATION					Serial# / Part# Located on the Rear Outside Case on Motor Side
AWNING PART NUMBER						Real Outside Case on Motor Side
AWNING SERIAL	Number					
STEP 2:	SELECT SIZE					
□ 14' □ 15'	□ 16' □ 17' □ 18'	□ 19'	2 0'	□ 21'	2 2'	RTA048
STEP 3:	END CAP STYLE					
	STIC					
STEP 4:						
☐ ACRYLIC (Co	DLOR KEY 2)					
□ Custom Ac	CRYLIC Color	r Code		Name	!	
RE	FER TO THE COLOR CHART FO	R STAND	ARD COL	ors. Fo	R CUSTON	ACRYLIC COLORS, GO TO
	Carefree Fabric and Ha			·		
	PLEASE NOTE:	AVAILAB	BLE IN SOL	ID ACRYL	IC COLOR	RS ONLY.
STEP 5:	DEALERSHIP INFORMATIO	N				MANDATORY!!
DISTRIBUTOR TO	O BE BILLED THROUGH:					Order Cannot Be Processed Without
	Branch:					Distributor Name
CAREFREE PRES	SIDENTS CLUB#:			P	O#:	
DEALER NAME:						
ADDRESS:						
CITY:				STATE:		ZIP CODE:
PHONE:				FAX:		
CONTACT NAME	: (IMPORTANT!)			EMAIL:		
STEP 6:	SHIPPING INFORMATION					
STANDARD SH	HIPPING INEXT DAY IS (ALL NEXT DAY AN					RICTIONS MAY APPLY) Y DEALER)



IS THE ORDER INFORMATION ACCURATE AND COMPLETE?

- → Incomplete orders may delay processing & delivery!
- → All orders are custom manufactured and cannot be returned!

LED PATIO AWNING CUSTOM CANOPY ORDER FORM

NOTE: ALL ORDERS ARE CUSTOM MANUFACTURED AND CANNOT BE RETURNED.

This form is for the LED canopy used with the LED lighting installation on Eclipse, Travel'r, Pioneer and Pioneer Lite. The canopy includes the LED wire harness. For standard patio awning canopies, use the "Standard Patio Awning CUSTOM CANOPY Order Form".

STEP 1: SELECT AWNING ST	SELECT AWNING STYLE						
AWNING MODEL:	NOTE: LED Canopies are 1-piece construction.						
STEP 2: MEASURE							
CENTER ARM TO CENTER ARM:			OLD FABRIC AT AWNING R ed down to the nearest inch	AIL:			
STEP 3: SELECT CANOPY FA		iris wili be rourid	ed down to the hearest inch				
☐ VINYL OPTIONS - PATIO	☐ ACRYLIC		□ Polyweave				
(Color Key 1)	(Color Key 2)		(Color Key 4)				
	□ Custom Acrylic						
<u>Color Code</u> <u>Name</u>	Color Code	Name	Color Code	Name			
	(ACRYLIC CANOPY REQUIRES		<u>Color Code</u>	<u>ivame</u>			
REFER TO THE COLOR CHAR				о то			
	d Hardware Colors a						
PLEASE NOTE: CUSTOM A							
STEP 4: SELECT VINYL WEAT	THERGUARD (Used wi	th vinyl can	opy only, no metal wra	ap)			
☐ WHITE ☐ MATCHING VINYL							
	RD / UNIGUARD AND C	OLOR					
DOES THE CURRENT AWNING HAVE A MET		_					
DO YOU NEED ALUMAGUARD?	☐ YES	'-	COLOR				
DO YOU NEED UNIGUARD? (UNIGUARD IS ONLY AVAILABLE FOR ECLIPSE, TRAY	YES	=	SATIN WHITE	☐ BLACK			
STEP 6: DEALERSHIP INFORM		=)		1			
_	IATION			MANDATORY!! Order Cannot Be			
DISTRIBUTOR TO BE BILLED THROUGH:				Processed Without Distributor Name			
BRANCH:							
CAREFREE PRESIDENTS CLUB#:		PO#:					
DEALER NAME:							
Address:							
CITY:	S1	ATE:	ZIP CODE:				
PHONE:	F <i>i</i>	λX:					
CONTACT NAME: (IMPORTANT!) EMAIL:							
STEP 8: SHIPPING INFORMAT							
STANDARD SHIPPING NEXT DAY	SECOND DAY		ATION RESTRICTIONS MAY	APPLY)			
(ALL NEXT DAY AND SECOND DAY AIR FEES ARE PAID BY DEALER)							



IS THE ORDER INFORMATION ACCURATE AND COMPLETE?

- → Incomplete orders may delay processing & delivery!
- → All orders are custom manufactured and cannot be returned!

Orders can be placed via

Your Carefree Distributor or FAX: 1-303-460-8329 or on-line at www.e-carefree.com

STANDARD PATIO AWNING CUSTOM CANOPY ORDER FORM

NOTE: ALL ORDERS ARE CUSTOM MANUFACTURED AND CANNOT BE RETURNED.

STEP 1:	SELECT AWNING S	TYLE					
AWNING BRAND		AWNING N	MODEL:	■ STANDARD	□ XL		
	Zip Dee replacements are not available at this time						
IS THIS FOR A HI			Is this for a Cart				
☐ 1-PIECE CANC "91" & Newer Caref		PIECE CANOPY	☐ 91" EXTENSION	☐ 94" EXTENSION			
STEP 2:	MEASURE						
CENTER ARM TO	CENTER ARM:	AND/OR		OLD FABRIC AT AWNING RA	AIL:		
STEP 3:	SELECT CANOPY F	ABRIC AND COLO)R	_			
☐ VINYL OPTION (COLOR KEY 1)		ACRYLIC (Color Key 2)		OCOLOR KEY 4)			
(OOLOR RET 1)	,	□ Custom Aci		(OOLON NET 4)			
Color Code	<u>Name</u>	Color Code (ACRYLIC CANOPY RI	<u>Name</u> EQUIRES A LUMAGUARD)	Color Code	<u>Name</u>		
REF				TOM ACRYLIC COLORS, GO	то		
_				freeofcolorado.com	_		
				ID OR HORIZONTAL STRIPE			
STEP 4:			sed with vinyl can	opy only, no metal wra	p)		
□ WHITE	☐ MATCHING VINYL						
STEP 5:	SELECT ALUMAGU						
	ENT AWNING HAVE A M		YES				
	ACING AND A& E CAN BUARD/ U NIGUARD	IOPY W/ A&E ALU	MAGUARD, IT WILL B	E NECESSARY TO ORDER	THE CAREFREE		
Do You NEED AL			YES C	Color			
Do You NEED UN			-	<u>3626K</u> ⊒ Satin	☐ BLACK		
	AVAILABLE FOR ECLIPSE, T	· · · · · · · · · · · · · · · · · · ·			- - - - - - - - - -		
STEP 6:	SELECT POLYCORI	O SIZE					
WHAT IS THE DIA	METER SIZE OF THE PO	DLYCORD AT THE RO	OLLER TUBE?	□ 1/4" □ 3/16"	□ 5/32"		
STEP 7:	DEALERSHIP INFOR	RMATION			MANDATORY!!		
DISTRIBUTOR TO	BE BILLED THROUGH	:			Order Cannot Be Processed Without		
	BRANCH	:			Distributor Name		
CAREFREE PRES	SIDENTS CLUB#:		PO#:				
Dealer Name:							
Address:							
CITY:			STATE:	ZIP CODE:			
PHONE:			FAX:				
CONTACT NAME:	(IMPORTANT!)		EMAIL:				
STEP 8:	SHIPPING INFORMA	ATION					
☐ STANDARD SH	STANDARD SHIPPING NEXT DAY SECOND DAY (SOME LOCATION RESTRICTIONS MAY APPLY) (ALL NEXT DAY AND SECOND DAY AIR FEES ARE PAID BY DEALER)						
IS THE ORDER INFORMATION ACCURATE AND COMPLETE?							
Carefr	ee			delay processing & deliv anufactured and cannot			
Care			Orders can be pla				
	Your Carefree Distributor or FAX: 1-303-460-8329 or on-line at www.e-carefree.com						

IS THE ORDER INFORMATION ACCURATE AND COMPLETE?

- → Incomplete orders may delay processing & delivery!
- → All orders are custom manufactured and cannot be returned!

FREEDOM TW & AV SERIES CUSTOM CANOPY ORDER FORM

NOTE: ALL ORDERS ARE CUSTOM MANUFACTURED AND CANNOT BE RETURNED.

Use this form for all Freedom TW & AV series Patio awnings.

- For Freedom Small Awnings use the Freedom Series Small Awning CUSTOM CANOPY Order Form.
- For Freedom WM (series 35) & Freedom RM (series BY) use the Metric Freedom CUSTOM CANOPY Order Form.

STEP 1: AWNING IDENT			
MUST HAVE (ORDER CANI THIS INFORMA	NOT BE PROCESSED WITHOU'	Т	
AWNING PART NUMBER:		<u></u>	
AWNING SERIAL NUMBER:		Inside on	Part# Located on the the Left End of Lead Rail Il models)
STEP 2: SELECT CANO	PY FABRIC AND COLOR		
IMPORTANT NOTES:			
1. REPLACEMENT CANOPIES	MUST BE MADE FROM THE SA	AME FABRIC AS	THE ORIGINAL CANOPY!
If NO COLOR IS SELECTE CANOPY.	D, REPLACEMENT CANOPIES	WILL BE MADE	AS THE SAME COLOR AS THE ORIGINAL
☐ VINYL OPTIONS — PATIO (COLOR KEY 1)	☐ ACRYLIC (COLOR KEY 2) ☐ CUSTOM ACRYLIC		
<u>Color Code</u> <u>Name</u>	<u>Color Code</u>	<u>Name</u>	
Carefree Fabr	CHART FOR STANDARD COLO ic and Hardware Colors FOM ACRYLIC COLORS ARE OF	at <u>www.caref</u> i	reeofcolorado.com
STEP 3: DEALERSHIP I		FERED IN SOLID	OUR HORIZONTAL STRIPES.
_			MANDATORY!! Order Cannot Be
DISTRIBUTOR TO BE BILLED THR	OUGH:		Processed Without Distributor Name
BR	ANCH:		
CAREFREE PRESIDENTS CLUB#:		PO#:	
DEALER NAME:			
Address:			
Сіту:		STATE:	ZIP CODE:
PHONE:		FAX:	
CONTACT NAME: (IMPORTANT!)		EMAIL:	
STEP 4: SHIPPING INFO	RMATION		
☐ STANDARD SHIPPING ☐ NEX (ALL NE	T DAY SECOND DAY (EXT DAY AND SECOND DAY AIR		N RESTRICTIONS MAY APPLY) D BY DEALER)



IS THE ORDER INFORMATION ACCURATE AND COMPLETE?

- → Incomplete orders may delay processing & delivery!
- → All orders are custom manufactured and cannot be returned!

Orders can be placed via

Your Carefree Distributor or FAX: 1-303-460-8329 or on-line at www.e-carefree.com

FREEDOM SERIES SMALL AWNING CUSTOM CANOPY ORDER FORM

NOTE: ALL ORDERS ARE CUSTOM MANUFACTURED AND CANNOT BE RETURNED.

Use this form for all Freedom series small awnings: Window, OtD and OtD Slider.

- For Freedom series TW & AV awnings, use the Freedom TW & AV CUSTOM CANOPY Order Form.
- For Freedom WM (series 35) & Freedom RM (series BY) use the Metric Freedom CUSTOM CANOPY Order Form.

STEP 1: AWNING IDENT	IFICATION				
☐ WINDOW ☐ OTD MUST HAVE ♥	OTD SLIDER		\		
AWNING PART NUMBER:					
AWNING SERIAL NUMBER: (ORDER CANNOT BE PROCESSED	WITHOUT THIS INFORMATION	Inside o	/ Part# Located on the on the Left End of Lead Rail all models)		
•	PY FABRIC AND COLOR				
□ VINYL OPTIONS – COMPANION (COLOR KEY 1)*	ACRYLIC (COLOR KEY 2) CUSTOM ACRYLIC				
<u>Color Code</u> <u>Name</u>	Color Code	<u>Name</u>			
* COMPANION AWNINGS WITH VINYL CANOPIES are available in solid colors. Use the vinyl color codes for companion awnings under Color Key 7. REFER TO THE COLOR CHART FOR STANDARD COLORS. FOR CUSTOM ACRYLIC COLORS, GO TO Carefree Fabric and Hardware Colors at www.carefreeofcolorado.com PLEASE NOTE: CUSTOM ACRYLIC COLORS ARE OFFERED IN SOLID OR HORIZONTAL STRIPES.					
STEP 3: DEALERSHIP II	IFORMATION		MANDATORY!!		
DISTRIBUTOR TO BE BILLED THR	OUGH:		Order Cannot Be Processed Without		
BR	ANCH:		Distributor Name		
CAREFREE PRESIDENTS CLUB#:		PO#:			
DEALER NAME:					
Address:					
CITY:		STATE:	ZIP CODE:		
PHONE:		FAX:			
CONTACT NAME: (IMPORTANT!)		EMAIL:			
STEP 4: SHIPPING INFO	RMATION				
	STANDARD SHIPPING NEXT DAY SECOND DAY (SOME LOCATION RESTRICTIONS MAY APPLY) (ALL NEXT DAY AND SECOND DAY AIR FEES ARE PAID BY DEALER)				



IS THE ORDER INFORMATION ACCURATE AND COMPLETE?

- → Incomplete orders may delay processing & delivery!
- → All orders are custom manufactured and cannot be returned!

METRIC FREEDOM CUSTOM CANOPY ORDER FORM

NOTE: ALL ORDERS ARE CUSTOM MANUFACTURED AND CANNOT BE RETURNED.

Use this form for Freedom WM (series 35), Freedom Freestyle (series CA) & Freedom RM (series BY) Patio awnings.

- For Freedom series TW & AV awnings, use the Freedom TW & AV CUSTOM CANOPY Order Form.
- For Freedom Small Awnings, use the Freedom Series Small Awning CUSTOM CANOPY Order Form.

STEP 1:	AWNING IDENTIFIC	ATION		
Inside of t	Part# Located on the he Left End of Case	_	lr .	Gerial# / Part# Located on the hiside of the Right End of Lead Rail RMF021 FREEDOM RM
MUST HAVE Ψ	(ORDER CANNOT	BE PROCESSED WITHOUT	THIS INFORMATION	ON)
AWNING PART	NUMBER:		AWNING SERIAL N	lumber:
STEP 2:	SELECT CANOPY	ABRIC AND COLOR		
VINYL OPTI (COLOR KEY)	IONS – PATIO 1)	ACRYLIC (COLOR KEY 2) CUSTOM ACRYLIC		
Color Code	<u>Name</u>	Color Code	Name	
	Carefree Fabric	and Hardware Colors	at www.carefr	OM ACRYLIC COLORS, GO TO eeofcolorado.com OR HORIZONTAL STRIPES.
STEP 3:	DEALERSHIP INFO	RMATION		MANDATORY!!
DISTRIBUTOR	TO BE BILLED THROUG	iH:		Order Cannot Be Processed Without
	BRANC	:H:		Distributor Name
CAREFREE PRE	SIDENTS CLUB#:		PO#:	
DEALER NAME:				
Address:				
CITY:			STATE:	ZIP CODE:
PHONE:			FAX:	· · · · · · · · · · · · · · · · · · ·
CONTACT NAME	:: (IMPORTANT!)		EMAIL:	
STEP 4:	SHIPPING INFORMA	ATION		
STANDARD S		AY SECOND DAY DAY AND SECOND DAY A		N RESTRICTIONS MAY APPLY) BY DEALER)
1				A A A LUD A TE A A MADI ETEA

IS THE ORDER INFORMATION ACCURATE AND COMPLETE?

- → Incomplete orders may delay processing & delivery!
- → All orders are custom manufactured and cannot be returned!

Orders can be placed via

Your Carefree Distributor or FAX: 1-303-460-8329 or on-line at www.e-carefree.com

CAMPOUT & SIDEWINDER II CUSTOM CANOPY ORDER FORM

NOTE: ALL ORDERS ARE CUSTOM MANUFACTURED AND CANNOT BE RETURNED.

STEP 1: AWNING IDENTIFICATION (TAG LOC	CATED ON FABRIC)	
AWNING PART NUMBER	AWNING SERIAL NUMBER	
STEP 2: SELECT AWNING SIZE		
SIDEWINDER II: 8' 9' (ACTUAL LENGTH OF CASE)	□ 10'	
CAMPOUT (STANDARD W/ 6'7" EXTENSION) 7' (ACTUAL LENGTH OF LEAD RAIL)	□ 8' □ 9' □ 10' □ 11' □	12'
CAMPOUT 79" EXTENSION (2.57M) (METRIC) 98" EXTENSION (3M & UP) (ACTUAL LENGTH OF BAG) □ 2.57m (1)	101")	□ 4m (157")
STEP 3: SELECT CANOPY COLOR		
□ VINYL OPTIONS – PATIO (COLOR KEY 1)		
<u>Color Code</u> <u>Name</u>		
STEP 4: CAMPOUT STORAGE BAG COLOR		
WHITE ONLY		
STEP 5: DEALERSHIP INFORMATION		MANDATORY!!
DISTRIBUTOR TO BE BILLED THROUGH:		Order Cannot Be Processed Without
Branch:		Distributor Name
CAREFREE PRESIDENTS CLUB#:	PO#:	
DEALER NAME:		
Address:		
CITY:	STATE: ZIP CODE:	
PHONE:	FAX:	
CONTACT NAME: (IMPORTANT!)	EMAIL:	
STEP 6: SHIPPING INFORMATION		
☐ STANDARD SHIPPING ☐ NEXT DAY ☐ SECOND D	DAY (SOME LOCATION RESTRICTIONS MAY AP	PLY)
(ALL NEXT DAY AND SECOND	DAY AIR FEES ARE PAID BY DEALER)	



IS THE ORDER INFORMATION ACCURATE AND COMPLETE?

- → Incomplete orders may delay processing & delivery!
- → All orders are custom manufactured and cannot be returned!

SUPER SPORT CUSTOM CANOPY ORDER FORM

NOTE: ALL ORDERS ARE CUSTOM MANUFACTURED AND CANNOT BE RETURNED.

STEP 1:	AWNING IDENTIFICATION (LOCATED ON ROLLER TUBE)								
AWNING PART N	UMBER AWNING SERIAL NUMBER								
STEP 2:	SELECT AWI	SELECT AWNING SIZE							
□ 7' □ 7½	√ 2' □ 8'	□ 8½'	□ 9'	9 ½'	1 0'	□ 10½'	□ 11'	□ 11½'	1 2'
STEP 3:	SELECT CAN	IOPY COL	OR						
VINYL OPTION (COLOR KEY 1	<u>ons – Patio</u>)								
Color Code	<u>Nam</u>	<u>e</u>							
STEP 4:	SELECT WE	ATHERGU	ARD COLO	R					
☐ WHITE	■ MATCHING	VINYL							
STEP 5:	DEALERSHIP	INFORMA	TION					MANE	ATORY!!
DISTRIBUTOR T	O BE BILLED TH	ROUGH:						Order Process	Cannot Be sed Without utor Name
	В	RANCH:						Distrib	utor Name
CAREFREE PRE	SIDENTS CLUB#	t : _			PO#	:			
DEALER NAME:									
ADDRESS:									
CITY:					STATE:		ZIP COD	E:	
PHONE:					FAX: _				
CONTACT NAME	: (IMPORTANT!)				EMAIL:				
STEP 6:	SHIPPING IN	FORMATIC	N						
☐ STANDARD SI	STANDARD SHIPPING NEXT DAY SECOND DAY (SOME LOCATION RESTRICTIONS MAY APPLY) (ALL NEXT DAY AND SECOND DAY AIR FEES ARE PAID BY DEALER)								

IS THE ORDER INFORMATION ACCURATE AND COMPLETE?

- → Incomplete orders may delay processing & delivery!
 → All orders are custom manufactured and cannot be returned!

Orders can be placed via

Your Carefree Distributor or FAX: 1-303-460-8329 or on-line at www.e-carefree.com

TRUCKIN' AWN CUSTOM CANOPY ORDER FORM

NOTE: ALL ORDERS ARE CUSTOM MANUFACTURED AND CANNOT BE RETURNED.

STEP 1:	AWNING IDENTIFIC	ATION		
AWNING PART N AWNING SERIAL NOTE: ORDER INFORMA	Number: CANNOT BE PROCESS	SED WITHOUT THIS		Serial# / Part# Located inside arm channel and on Roll Bar TruckinAwn004pc
STEP 2:	SELECT AWNING S	IZE (Measured Co	enter of Arm to Ce	nter of Arm)
□ 3' □ 3½'	□ 4' □ 4½'	□ 5' □ 5!	∕₂' □ 6'	
STEP 3:	SELECT MODEL			
	6" EXTENSION) 🔲 A	AUTO-RAFTER (46"	EXTENSION)	☐ OTHER (43" EXTENSION)
STEP 4:	SELECT CANOPY C	OLOR		
VINYL OPTIC (COLOR KEY 1) Color Code	Name			
STEP 5:	SELECT WEATHER	GUARD COLOR (L	ISED WITH VINYL CL	ISTOM CANOPY)
	☐ MATCHING VINYL	007.11.2 002011 (0		
STEP 6:	DEALERSHIP INFO	RMATION		A
DISTRIBUTOR T	O BE BILLED THROUG			MANDATORY!! Order Cannot Be Processed Without Distributor Name
O		П•	DO#	
CAREFREE PRES	SIDENTS CLUB#:		PO#:	
DEALER NAME:				
ADDRESS:				
CITY:			STATE:	ZIP CODE:
PHONE:			FAX:	
CONTACT NAME:	(IMPORTANT!)		EMAIL:	
STEP 7:	SHIPPING INFORMA	ATION		
☐ STANDARD SH	IPPING INEXT DAY (ALL NEXT	☐ SECOND DAD DAY AND SECOND D	(TION RESTRICTIONS MAY APPLY) AID BY DEALER)



IS THE ORDER INFORMATION ACCURATE AND COMPLETE?

- → Incomplete orders may delay processing & delivery!
- → All orders are custom manufactured and cannot be returned!

STANDARD & SL WINDOW CUSTOM CANOPY ORDER FORM

NOTE: ALL ORDERS ARE CUSTOM MANUFACTURED AND CANNOT BE RETURNED.

STEP 1:	AWNING IDE	NTIFICATION (LOCATED O	N ROLLER TUBE	(1)		
AWNING PART NU	JMBER			AWNING SERI	AL N UMBER		
STEP 2:	SELECT WIN	IDOW AWNING	CONFIGUR	ATION			
☐ STANDARD (28" EXTENS		☐ STANDARD (45" EXTEN					
□ SL (28" EXTENS		□ XLSL (45" exten	SION)				
		DOW AWNING		TYLE			
☐ 1-PIECE CANO							3
DOES THE CURRE	ENT AWNING H	AVE ALUMAGUA	ARD? □ Y	ES TE	Standar	rd (sho	SL own w/ Uniguard)
DOES THE CURRE	ENT AWNING H	AVE UNIGUARD	? 🔲 Y	ES		7 (5110	PC5034
STEP 4:	MEASURE						
CENTER ARM TO	CENTER ARM	1:	AND/OR				
STEP 5:	SELECT CAL	NOPY FABRIC	AND COLOR	•	e rounded down	to the nearest inc	h)
			AND COLOR			D Berrare	
UNYL OPTIONS (COLOR KEY 1)	- COMPANION	(Color Key 2	2)	☐ FULLVIEW (COLOR KEY 3)		COLOR KEY	
,		□ Custom A	•	,		,	•
Color Code	<u>Name</u>	Color Code	<u>Name</u>	Color Code	<u>Name</u>	Color Code	<u>Name</u>
REF	ER TO THE C O	LOR CHART FOI	R STANDARD	colors. For cu	ISTOM ACRYL	IC COLORS, GO	то
	Carefree F	abric and Hai	rdware Colo	ors at www.car	<u>efreeofcolo</u>	rado.com	
				RE OFFERED IN SO		ONTAL STRIPES	-
STEP 6:			GUARD (Use	ed with vinyl ca	nopy only)		
☐ WHITE	☐ MATCHING						
		YCORD SIZE		-0	_ 3/1	6" 🗌	5/32" 🔲
STEP 8:		P INFORMATIO		?			
SIEP 0.	DEALERSHI	PINFORMATIO	N N				MANDATORY!! Order Cannot Be
DISTRIBUTOR TO	O BE BILLED T	HROUGH:				P	rocessed Without Distributor Name
		Branch:					Journal Hame
CAREFREE PRES	SIDENTS CLUB	#:		PO#:			
DEALER NAME:							
ADDRESS:							
CITY:			;	STATE:	ZIF	CODE:	
PHONE:				FAX:			
CONTACT NAME:	(IMPORTANT!))		EMAIL:			
	SHIPPING IN						
· · - · · · ·		-					



IS THE ORDER INFORMATION ACCURATE AND COMPLETE?

- → Incomplete orders may delay processing & delivery!
- → All orders are custom manufactured and cannot be returned!

Orders can be placed via

Your Carefree Distributor or FAX: 1-303-460-8329 or on-line at www.e-carefree.com

MARQUEE SERIES CUSTOM CANOPY ORDER FORM

NOTE: ALL ORDERS ARE CUSTOM MANUFACTURED AND CANNOT BE RETURNED.

Use this form for all Marquee Series Awnings: Window and OtD.

STEP 1: AWNING IDENTIFICATION		
□ WINDOW □ OTD		
(STEEP PITCH) (FLAT PITCH)		
AWNING PART NUMBER:		
AWNING SERIAL NUMBER:		Serial# / Part# Located on the
NOTE: ORDER CANNOT BE PROCESSED WITHOUT THIS INFORMATION.		Inside on the Left End of Lead Rail (typical all models) Marquee009b
STEP 2: SELECT CANOPY FABRIC AND COLOR		
☐ ACRYLIC (COLOR KEY 2) ☐ CUSTOM ACRYLIC		
COSTOM ACRYLIC		
Color Code Name		
<u>odor oddo</u>		
REFER TO THE COLOR CHART FOR STANDARD CO		•
Carefree Fabric and Hardware Colors		
PLEASE NOTE: CUSTOM ACRYLIC COLORS ARE	OFFERED IN SOLID OR	HORIZONTAL STRIPES.
STEP 3: DEALERSHIP INFORMATION		MANDATORY!! Order Cannot Be
DISTRIBUTOR TO BE BILLED THROUGH:		Processed Without Distributor Name
Branch:		Octobbator Name
CAREFREE PRESIDENTS CLUB#:	PO#:	
DEALER NAME:		
DEALER NAME:		
	STATE:	ZIP CODE:
ADDRESS:	STATE:	ZIP CODE:
ADDRESS: CITY: PHONE:		ZIP CODE:
Address: City: Phone:	FAX:	ZIP CODE:
Address: City: Phone: Contact Name: (Important!)	FAX:	



IS THE ORDER INFORMATION ACCURATE AND COMPLETE?

- → Incomplete orders may delay processing & delivery!
- → All orders are custom manufactured and cannot be returned!

OTD MANUAL CUSTOM CANOPY ORDER FORM

NOTE: ALL ORDERS ARE CUSTOM MANUFACTURED AND CANNOT BE RETURNED.

STEP 1:	AWNING IDENTIFIC	ATION			
AWNING PART	NUMBER:				
AWNING SERIAL	Number:			Measure	
STEP 2:	LENGTH (FABRIC SIZ	Œ)			
MEASURE <u>Fabr</u>	<u>IC</u> FROM LEFT TO RIGHT) I was ins	erial# / Part# Located side arm channel and n Roller Tube
(Fractions will be I	rounded down to the neare:	st inch)			OTD002
STEP 3:		ABRIC AND COLOR		T	
UNYL OPTI (COLOR KEY	IONS - COMPANION 1)*	☐ ACRYLIC (COLOR KEY 2) ☐ CUSTOM ACRYLIC		POLYWEAVE (COLOR KEY 4)	
Color Code	<u>Name</u>	Color Code (ACRYLIC CANOPY REQUIRES A	<u>Name</u> Alumaguard)	Color Code	<u>Name</u>
RE		ART FOR STANDARD COLO			go то
_		and Hardware Colors at			
	-	ACRYLIC COLORS ARE OFF			PES.
STEP 4:		GUARD COLOR (USED WI	TH VINYL CAN	OPY ONLY)	
STEP 5:	DEALERSHIP INFOR				
					MANDATORY!! Order Cannot Be
DISTRIBUTOR T	O BE BILLED THROUGH	<u> </u>			Processed Without Distributor Name
	BRANCH	·			
CAREFREE PRE	SIDENTS CLUB#:		PO#:		
DEALER NAME:					
Address:					
CITY:			STATE:	ZIP COD	E:
PHONE:			_ FAX: _		
CONTACT NAME	E: (IMPORTANT!)		EMAIL:		
STEP 6:	SHIPPING INFORMA	TION			·
☐ STANDARD S				ON RESTRICTIONS MAY A	APPLY)
	(ALL NEXT	DAY AND SECOND DAY AIR	FEES ARE PAII	D BY DEALER)	



IS THE ORDER INFORMATION ACCURATE AND COMPLETE?

- → Incomplete orders may delay processing & delivery!
 → All orders are custom manufactured and cannot be returned!

Orders can be placed via

Your Carefree Distributor or FAX: 1-303-460-8329 or on-line at www.e-carefree.com

SLIDEOUT CUSTOM CANOPY ORDER FORM

NOTE: ALL ORDERS ARE CUSTOM MANUFACTURED AND CANNOT BE RETURNED.

Use this form for SOKII, SOKIII, Summit, Slideout Cover and A&E Slide Topper Canopy.

STEP 1: AWNING IDENTIFICATION (LOCATED ON ROLLER TUBE AND/OR DEFLECTOR) SOKII **SOKIII / Summit** Slideout Cover Deflector (ref) Fabric Length Box Serial# / Part# Located Extension Number/Serial Number is located on the on Roller Tube Part Number/Serial Number is located on the back of the deflector and on the roller tube. deflector and on the roller tube. PC5032 AWNING PART NUMBER: AWNING SERIAL NUMBER: STEP 2: MEASURE FABRIC LENGTH: Box Extension Only: MEASURE ALONG TOP OF THE FABRIC LEFT TO RIGHT MEASURE FROM SIDE OF COACH TO THE FACE OF THE SLIDE, NOT THE FABRIC (Fractions will be rounded down to the nearest inch) STEP 3: SELECT CANOPY FABRIC AND COLOR ☐ <u>VINYL OPTIONS - COMPANION</u> □ ACRYLIC □ FULLVIEW Polyweave (Color Key 1) (COLOR KEY 2) (Color Key 3) (Color Key 4) ☐ CUSTOM ACRYLIC Color Code Name Color Code Name Color Code Name Color Code Name REFER TO THE COLOR CHART FOR STANDARD COLORS. FOR CUSTOM ACRYLIC COLORS, GO TO Carefree Fabric and Hardware Colors at www.carefreeofcolorado.com PLEASE NOTE: CUSTOM ACRYLIC COLORS ARE OFFERED IN SOLID OR HORIZONTAL STRIPES. STEP 4: **DEALERSHIP INFORMATION MANDATORY!** Order Cannot Be DISTRIBUTOR TO BE BILLED THROUGH: Processed Without Distributor Name **BRANCH: CAREFREE PRESIDENTS CLUB#:** PO#: **DEALER NAME:** ADDRESS: CITY: STATE: ZIP CODE: PHONE: FAX: CONTACT NAME: (IMPORTANT!) EMAIL: **SHIPPING INFORMATION** STEP 5:



☐ STANDARD SHIPPING

☐ NEXT DAY

(ALL NEXT DAY AND SECOND DAY AIR FEES ARE PAID BY DEALER)

☐ SECOND DAY

IS THE ORDER INFORMATION ACCURATE AND COMPLETE?

(SOME LOCATION RESTRICTIONS MAY APPLY)

- → Incomplete orders may delay processing & delivery!
- → All orders are custom manufactured and cannot be returned!

ASCENT CUSTOM CANOPY ORDER FORM

NOTE: ALL ORDERS ARE CUSTOM MANUFACTURED AND CANNOT BE RETURNED.

STEP 1: AWNING IDENTIFICATION	
AWNING PART NUMBER:	Day Cide & Cide
AWNING SERIAL NUMBER:	Rear Side of Slat
NOTE: ORDER CANNOT BE PROCESSED WITHOUT THIS	- V Cength
INFORMATION.	
STEP 2: MEASURE	On Roller Tube
FABRIC LENGTH:	
MEASURE ALONG TOP OF THE FABRIC LEFT TO RIGHT	Serial# / Part#
Fractions will be rounded down to the nearest inch	Inside Front Cover
Box Extension Only:	Extension
MEASURE FROM SIDE OF COACH TO THE FACE OF THE SLIDE, NOT FABRIC	as034
STEP 3: SELECT CANOPY FABRIC AND COLO	?
□ VINYL OPTIONS - COMPANION (COLOR KEY 1) □ ACRYLIC (COLOR KEY 2)	POLYWEAVE (COLOR KEY 4)
CUSTOM ACRYLIC	(OULON RET 4)
<u>COSTONI ACRTEIC</u>	
Color Code Name Color Code Name	Color Code Name
Otor Gode Name	<u></u>
REFER TO THE COLOR CHART FOR STANDARD	COLORS. FOR CUSTOM ACRYLIC COLORS, GO TO
REFER TO THE COLOR CHART FOR STANDARD Carefree Fabric and Hardware Col	COLORS. FOR CUSTOM ACRYLIC COLORS, GO TO Ors at www.carefreeofcolorado.com
REFER TO THE COLOR CHART FOR STANDARD Carefree Fabric and Hardware Col	COLORS. FOR CUSTOM ACRYLIC COLORS, GO TO
REFER TO THE COLOR CHART FOR STANDARD Carefree Fabric and Hardware Col	COLORS. FOR CUSTOM ACRYLIC COLORS, GO TO Ors at www.carefreeofcolorado.com
REFER TO THE COLOR CHART FOR STANDARD Carefree Fabric and Hardware Color PLEASE NOTE: CUSTOM ACRYLIC COLOR	CCOLORS. FOR CUSTOM ACRYLIC COLORS, GO TO ORS AT WWW.carefreeofcolorado.com ORS ARE OFFERED IN SOLID COLORS ONLY. MANDATORY!! Order Cannot Be Processed Without
REFER TO THE COLOR CHART FOR STANDARD Carefree Fabric and Hardware Color PLEASE NOTE: CUSTOM ACRYLIC COLORS DEALERSHIP INFORMATION	COLORS. FOR CUSTOM ACRYLIC COLORS, GO TO ORS AT WWW.carefreeofcolorado.com ORS ARE OFFERED IN SOLID COLORS ONLY. MANDATORY!! Order Cannot Be
REFER TO THE COLOR CHART FOR STANDARD Carefree Fabric and Hardware Color Please NOTE: CUSTOM ACRYLIC COLORSTEP 4: DEALERSHIP INFORMATION DISTRIBUTOR TO BE BILLED THROUGH:	CCOLORS. FOR CUSTOM ACRYLIC COLORS, GO TO ORS AT WWW.carefreeofcolorado.com ORS ARE OFFERED IN SOLID COLORS ONLY. MANDATORY!! Order Cannot Be Processed Without
REFER TO THE COLOR CHART FOR STANDARD Carefree Fabric and Hardware Color PLEASE NOTE: CUSTOM ACRYLIC COLOR STEP 4: DEALERSHIP INFORMATION DISTRIBUTOR TO BE BILLED THROUGH: BRANCH:	COLORS. FOR CUSTOM ACRYLIC COLORS, GO TO ORS ARE OFFERED IN SOLID COLORS ONLY. MANDATORY!! Order Cannot Be Processed Without Distributor Name
REFER TO THE COLOR CHART FOR STANDARD Carefree Fabric and Hardware Color PLEASE NOTE: CUSTOM ACRYLIC COLOR STEP 4: DEALERSHIP INFORMATION DISTRIBUTOR TO BE BILLED THROUGH: BRANCH: CAREFREE PRESIDENTS CLUB#:	COLORS. FOR CUSTOM ACRYLIC COLORS, GO TO ORS ARE OFFERED IN SOLID COLORS ONLY. MANDATORY!! Order Cannot Be Processed Without Distributor Name
REFER TO THE COLOR CHART FOR STANDARE Carefree Fabric and Hardware Color PLEASE NOTE: CUSTOM ACRYLIC COLOR STEP 4: DEALERSHIP INFORMATION DISTRIBUTOR TO BE BILLED THROUGH: BRANCH: CAREFREE PRESIDENTS CLUB#: DEALER NAME:	COLORS. FOR CUSTOM ACRYLIC COLORS, GO TO ORS ARE OFFERED IN SOLID COLORS ONLY. MANDATORY!! Order Cannot Be Processed Without Distributor Name
REFER TO THE COLOR CHART FOR STANDARD CAREFREE PRESIDENTS CLUB#: DEALER NOTE: CUSTOM ACRYLIC COLOR PLEASE N	COLORS. FOR CUSTOM ACRYLIC COLORS, GO TO Ors at www.carefreeofcolorado.com ORS ARE OFFERED IN SOLID COLORS ONLY. MANDATORY!! Order Cannot Be Processed Without Distributor Name PO#:
REFER TO THE COLOR CHART FOR STANDARD CAREFREE PRESIDENTS CLUB#: DEALER NAME: ADDRESS: Carefree Fabric and Hardware Color PLEASE NOTE: CUSTOM ACRYLIC COLOR PLEASE NOTE: CUST	COLORS. FOR CUSTOM ACRYLIC COLORS, GO TO ORS ARE OFFERED IN SOLID COLORS ONLY. MANDATORY!! Order Cannot Be Processed Without Distributor Name PO#: STATE: ZIP CODE:
REFER TO THE COLOR CHART FOR STANDARE Carefree Fabric and Hardware Color PLEASE NOTE: CUSTOM ACRYLIC COLOR STEP 4: DEALERSHIP INFORMATION DISTRIBUTOR TO BE BILLED THROUGH: BRANCH: CAREFREE PRESIDENTS CLUB#: DEALER NAME: ADDRESS: CITY: PHONE:	PO#: STATE: STATE: PCOLORS. FOR CUSTOM ACRYLIC COLORS, GO TO COLORS at Www.carefreeofcolorado.com MANDATORY!! Order Cannot Be Processed Without Distributor Name STATE: ZIP CODE: FAX:
REFER TO THE COLOR CHART FOR STANDARE Carefree Fabric and Hardware Color PLEASE NOTE: CUSTOM ACRYLIC COLOR STEP 4: DEALERSHIP INFORMATION DISTRIBUTOR TO BE BILLED THROUGH: BRANCH: CAREFREE PRESIDENTS CLUB#: DEALER NAME: ADDRESS: CITY: PHONE: CONTACT NAME: (IMPORTANT!) STEP 5: SHIPPING INFORMATION	PO#: STATE: STATE: PCOLORS. FOR CUSTOM ACRYLIC COLORS, GO TO COLORS at Www.carefreeofcolorado.com MANDATORY!! Order Cannot Be Processed Without Distributor Name STATE: ZIP CODE: FAX:



IS THE ORDER INFORMATION ACCURATE AND COMPLETE?

- → Incomplete orders may delay processing & delivery!
 → All orders are custom manufactured and cannot be returned!

Orders can be placed via

Your Carefree Distributor or FAX: 1-303-460-8329 or on-line at www.e-carefree.com

OMEGA & OMEGA II CUSTOM CANOPY ORDER FORM

NOTE: ALL ORDERS ARE CUSTOM MANUFACTURED AND CANNOT BE RETURNED.

STEP 1: SELECT OMEGA STYLE (MUST SELECT STEP 1 BEFORE ORDER CAN BE PROCESSED)					
□ OMEGA		☐ OMEGA II			
Measure Fall	Dric Extension PC033a	Extension	Measure Fabric Case PC033b		
DOES THE CURRENT AWNING HAVE A	ALUMAGUARD?				
STEP 2: AWNING IDE	NTIFICATION (LOCATED ON	ROLLER TUBE AND/OR ARM	1)		
AWNING PART NUMBER	,	AWNING SERIAL NUMBER			
STEP 3: MEASURE					
FABRIC LENGTH: MEASURE ALONG TOP OF THE FABRIC L		KTENSION: E FROM SIDE OF COACH TO THE FACE down to the nearest inch)	OF THE SLIDE, NOT FABRIC		
STEP 4: SELECT WIN	DOW CANOPY COLOR (THIS	S IS WHAT SHADES THE WINDOV	V)		
□ VINYL OPTIONS - COMPANION (COLOR KEY 1)	□ ACRYLIC (COLOR KEY 2) □ CUSTOM ACRYLIC	☐ FULLVIEW (COLOR KEY 3)	COLOR KEY 4)		
Color Code Name	Color Code Name	<u>Color Code</u> <u>Name</u>	<u>Color Code</u> <u>Name</u>		
STEP 5: SELECT COV	ER COLOR (THIS IS WHAT SH	ADES THE TOP OF THE ROOM)			
□ VINYL OPTIONS - COMPANION (COLOR KEY 1)	□ ACRYLIC (COLOR KEY 2) □ CUSTOM ACRYLIC	☐ <u>FULLVIEW</u> (COLOR KEY 3)	COLOR KEY 4)		
Color Code Name	<u>Color Code</u> <u>Name</u>	Color Code Name	<u>Color Code</u> <u>Name</u>		
Carefree F	abric and Hardware Color	OLORS. FOR CUSTOM ACRYLICS S at www.carefreeofcolor COFFERED IN SOLID OR HORIZO	ado.com		
STEP 6: DEALERSHIP	INFORMATION		MANDATORY!!		
	BRANCH:		Order Cannot Be Processed Without Distributor Name		
CAREFREE PRESIDENTS CLUB#	# :	PO#:			
DEALER NAME: ADDRESS:					
CITY:		STATE:	ZIP CODE:		
PHONE:		FAX:			
CONTACT NAME: (IMPORTANT!)		EMAIL:			
STEP 7: SHIPPING INF	FORMATION				
	EXT DAY	(SOME LOCATION RESTRICTION AIR FEES ARE PAID BY DEALE	•		
Carefree_	→ Incomp	ER INFORMATION ACCUR lete orders may delay proce rs are custom manufactured			
Your C		<u>Orders can be placed via</u> X: 1-303-460-8329 or on-liı	ne at www.e-carefree.com		

- → Incomplete orders may delay processing & delivery!
- → All orders are custom manufactured and cannot be returned!

Your Carefree Distributor or FAX: 1-303-460-8329 or on-line at www.e-carefree.com

GUARDI-AWN CUSTOM CANOPY ORDER FORM

NOTE: ALL ORDERS ARE CUSTOM MANUFACTURED AND CANNOT BE RETURNED.

STEP 1:	AWNING IDENTIFICATION (LOCATED ON ROLLER TUBE)						
AWNING PART N	UMBER			AWNING SERIAL	. Number		
STEP 2:	MEASURE						
FABRIC LENGTH			LONG TOP OF THE F	ABRIC LEFT TO RIGHT	AL	L EXTENSIONS WILL	BE 38 "
STEP 3:			Y COLOR (THI	S IS WHAT SHADES	THE WINDOV	V)	
UINYL OPTIONS (COLOR KEY 1)		ACRYLIC (COLOR KE	Y 2)	U FULLVIEW (COLOR KEY 3)		POLYWEAVE (COLOR KEY 4)	
		□ Custom	<u>ACRYLIC</u>				
Color Code	<u>Name</u>	Color Code	<u>Name</u>	Color Code	<u>Name</u>	Color Code	<u>Name</u>
STEP 4:	SELECT COV	ER COLOR (THIS IS WHAT SE	ADES THE TOP OF	THE ROOM)		
☐ VINYL OPTIONS (COLOR KEY 1)	S - COMPANION	□ ACRYLIC (COLOR KE □ CUSTOM	•	COLOR KEY 3)		OCCUPANT (COLOR KEY 4)	
Color Code	Name	Color Code	Name	Color Code	Name	Color Code	Name
	Carefree F	abric and H	ardware Colo	COLORS. FOR CUS ors at www.care ore OFFERED IN SOL	<u>freeofcolo</u>	rado.com	
STEP 5:	DEALERSHIP						
	TO BE BILLED T					MAN Orde Proce	IDATORY!! r Cannot Be ssed Without
Dio mileo rom	. 0 52 5.2225 .	BRANCH:				Distr	butor Name
CAREFREE PRE	SIDENTS CLUB#	<u>-</u> #:		PO#:			
DEALER NAME:							
ADDRESS:							
CITY:				STATE:		ZIP CODE:	
PHONE:				FAX:			
CONTACT NAME:				EMAIL:			
STEP 6:	SHIPPING INF	ORMATION					
☐ STANDARD SH			SECOND DAY	(SOME LOCATION Y AIR FEES ARE PA		,	
							

IS THE ORDER INFORMATION ACCURATE AND COMPLETE?

- → Incomplete orders may delay processing & delivery!
 → All orders are custom manufactured and cannot be returned!

Orders can be placed via

Your Carefree Distributor or FAX: 1-303-460-8329 or on-line at www.e-carefree.com